Directors



Compact termination carabiners for every application

Directors are compact termination connectors. They are designed to load in a predetermined way in the strongest orientation. Ideal for lanyards of all descriptions, this family of lightweight, versatile and strong carabiners are easy to handle and can reduce the overall length of a system.

Featuring our new extra short gate, a generous curve in the loading area and boasting healthy gate openings, Directors combine with each other and a wide range of other DMM components such as pulleys, slings and the Linkit range to help build well organised and short assemblies.

FEATURES


- Compact, lightweight and versatile
- Designed to ensure major axis loading
- 'Rhino horn' ensures devices remain in loading area
- Incorporates DMM's shortest gate
- Low overall length well suited to restricted height scenarios
- Yoke and Swivel Boss versions compatible with existing range of DMM Linkit lightweight rigging components
- Yoke and Swivel Boss versions combine to make a double connector with swivel and pivot features
- Yoke and Swivel Boss version compatible with most stitched or spliced terminations
- Patented features
- Hot forged and CNC machined

Director Yoke Kwiklock and Director Swivel Boss Kwiklock combo





 Director Yoke Screwgate with webbing spacer (A622WS)




 Director Yoke Screwgate with rope spacer (A622RS)



Director Swivel Eye Screwgate (A632)



 Director Swivel Boss Screwgate with Compact Shackle S - D shape (A662SS)



 Director Swivel Boss Screwgate with Compact Shackle L - Bow shape (A642BS) configured with two Director Captive Eye (A653 and A657)




 Three Director Yoke (A622, A623 and A627) configured with a Linkit B3 (SW530)




> Director Yoke Screwgate and Director Swivel Boss Screwgate combo




> Three Director Swivel Boss configured with a Linkit Y3 (SW540)







 Director Yoke (A623) configured with a Linkit B2T (SW510) and Compact Shackle S - D shape (SW410)



 Two Director Yoke (A622, A627) configured with a Linkit B2 (SW520)



 Director Yoke Locksafe (A627) configured with a Linkit B2 (SW520) and Compact Shackle L - Bow shape (SW420)



 Director Swivel Boss Locksafe with Compact Shackle S - D shape (A647SS)








> Director Captive Eye

> Director Yoke Web Spacer

> Director Yoke Rope Spacer







Director Swivel Eye

Director Swivel Boss Bow

Director Swivel Boss D

TECH SPECS

DESCRIPTION	PRODUCT CODE	COLOUR	DIMENSION	WEIGHT	MBS (MAJOR AXIS)	MBS (GATE OPEN)	GATE OPENING	WLL	CERTIFICATION
Director Captive Eye Screwgate	A652	Titanium/Lime	64 x 93mm	59g	26kN	9kN	17mm	-	EN362, 2004 T
Director Captive Eye Kwiklock	A653	Titanium/Red	64 x 93mm	64g	26kN	9kN	17mm	-	EN362, 2004 T
Director Captive Eye Locksafe	A657	Titanium/Green	64 x 93mm	65g	26kN	9kN	16mm	-	EN362, 2004 T
DESCRIPTION	PRODUCT CODE	COLOUR	DIMENSION	WEIGHT	MBS (MAJOR AXIS)	MBS (GATE OPEN)	GATE OPENING	WLL	CERTIFICATION
Director Yoke Screwgate Web Spacer	A622WS	Titanium/Lime	64 x 98mm	68g	26kN	9kN	17mm	-	EN362, 2004 T
Director Yoke Kwiklock Web Spacer	A623WS	Titanium/Red	64 x 98mm	75g	26kN	9kN	17mm	-	EN362, 2004 T
Director Yoke Locksafe Web Spacer	A627WS	Titanium/Green	64 x 98mm	76g	26kN	9kN	16mm	-	EN362, 2004 T
DESCRIPTION	PRODUCT CODE	COLOUR	DIMENSION	WEIGHT	MBS (MAJOR AXIS)	MBS (GATE OPEN)	GATE OPENING	WLL	CERTIFICATION
Director Yoke Screwgate Rope Spacer	A622RS	Titanium/Lime	64 x 98mm	68g	26kN	9kN	17mm	-	EN362, 2004 T
Director Yoke Kwiklock Rope Spacer	A623RS	Titanium/Red	64 x 98mm	75g	26kN	9kN	17mm	-	EN362, 2004 T
Director Yoke Locksafe Rope Spacer	A627RS	Titanium/Green	64 x 98mm	76g	26kN	9kN	16mm	-	EN362, 2004 T
DESCRIPTION	PRODUCT CODE	COLOUR	DIMENSION	WEIGHT	MBS (MAJOR AXIS)	MBS (GATE OPEN)	GATE OPENING	WLL	CERTIFICATION
DESCRIPTION Director Swivel Eye Screwgate	PRODUCT CODE A632	COLOUR Titanium/Lime	DIMENSION 64 x 116mm	WEIGHT 90g			GATE OPENING 17mm	WLL 3kN	CERTIFICATION EN362, 2004 T
					(MAJOR AXIS)	(GATE OPEN)	OPENING		
Director Swivel Eye Screwgate	A632	Titanium/Lime	64 x 116mm	90g	(MAJOR AXIS) 26kN	(GATE OPEN) 9kN	OPENING 17mm	3kN	EN362, 2004 T
Director Swivel Eye Screwgate Director Swivel Eye Kwiklock	A632 A633	Titanium/Lime Titanium/Red	64 x 116mm 64 x 116mm	90g 95g 96g	(MAJOR AXIS) 26kN 26kN	9kN 9kN 9kN 9kN	17mm 17mm	3kN 3kN	EN362, 2004 T EN362, 2004 T
Director Swivel Eye Screwgate Director Swivel Eye Kwiklock Director Swivel Eye Locksafe	A632 A633 A637	Titanium/Lime Titanium/Red Titanium/Green	64 x 116mm 64 x 116mm 64 x 116mm	90g 95g 96g	26kN 26kN 26kN 26kN	9kN 9kN 9kN 9kN	17mm 17mm 16mm	3kN 3kN 3kN	EN362, 2004 T EN362, 2004 T EN362, 2004 T
Director Swivel Eye Screwgate Director Swivel Eye Kwiklock Director Swivel Eye Locksafe DESCRIPTION Director Swivel Boss Screwgate Bow Director Swivel Boss Kwiklock Bow	A632 A633 A637	Titanium/Lime Titanium/Red Titanium/Green	64 x 116mm 64 x 116mm 64 x 116mm	90g 95g 96g WEIGHT 98g 104g	26kN 26kN 26kN 26kN MBS (MAJOR AXIS)	9kN 9kN 9kN 9kN (GATE OPEN)	17mm 17mm 16mm GATE OPENING	3kN 3kN 3kN	EN362, 2004 T EN362, 2004 T EN362, 2004 T CERTIFICATION
Director Swivel Eye Screwgate Director Swivel Eye Kwiklock Director Swivel Eye Locksafe DESCRIPTION Director Swivel Boss Screwgate Bow	A632 A633 A637 PRODUCT CODE A642BS	Titanium/Lime Titanium/Red Titanium/Green COLOUR Titanium/Lime	64 x 116mm 64 x 116mm 64 x 116mm DIMENSION 64 x 130mm	90g 95g 96g WEIGHT 98g	26kN 26kN 26kN 26kN MBS (MAJOR AXIS) 26kN	9kN 9kN 9kN 9kN 9kN	17mm 17mm 16mm GATE OPENING 17mm	3kN 3kN 3kN WLL 3kN	EN362, 2004 T EN362, 2004 T EN362, 2004 T CERTIFICATION EN362, 2004 T
Director Swivel Eye Screwgate Director Swivel Eye Kwiklock Director Swivel Eye Locksafe DESCRIPTION Director Swivel Boss Screwgate Bow Director Swivel Boss Kwiklock Bow	A632 A633 A637 PRODUCT CODE A642BS A643BS	Titanium/Lime Titanium/Red Titanium/Green COLOUR Titanium/Lime Titanium/Red	64 x 116mm 64 x 116mm 64 x 116mm DIMENSION 64 x 130mm 64 x 130mm	90g 95g 96g WEIGHT 98g 104g	MBS (MAJOR AXIS) 26kN 26kN 26kN MBS (MAJOR AXIS) 26kN 26kN	GATE OPEN) 9kN 9kN 9kN 9kN 9kN MBS (GATE OPEN) 9kN	17mm 17mm 16mm GATE OPENING 17mm 17mm	3kN 3kN 3kN WLL 3kN 3kN	EN362, 2004 T EN362, 2004 T EN362, 2004 T CERTIFICATION EN362, 2004 T EN362, 2004 T
Director Swivel Eye Screwgate Director Swivel Eye Kwiklock Director Swivel Eye Locksafe DESCRIPTION Director Swivel Boss Screwgate Bow Director Swivel Boss Kwiklock Bow Director Swivel Boss Locksafe Bow DESCRIPTION Director Swivel Boss Screwgate D	A632 A633 A637 PRODUCT CODE A642BS A643BS A647BS	Titanium/Lime Titanium/Red Titanium/Green COLOUR Titanium/Lime Titanium/Red Titanium/Green	64 x 116mm 64 x 116mm 64 x 116mm DIMENSION 64 x 130mm 64 x 130mm	90g 95g 96g WEIGHT 98g 104g 105g	(MAJOR AXIS) 26kN 26kN 26kN MBS (MAJOR AXIS) 26kN 26kN 26kN	GATE OPEN) 9kN 9kN 9kN MBS (GATE OPEN) 9kN 9kN 9kN MBS	17mm 17mm 16mm 16mm 17mm 16mm 17mm 16mm	3kN 3kN 3kN WLL 3kN 3kN	EN362, 2004 T EN362, 2004 T EN362, 2004 T CERTIFICATION EN362, 2004 T EN362, 2004 T EN362, 2004 T
Director Swivel Eye Screwgate Director Swivel Eye Kwiklock Director Swivel Eye Locksafe DESCRIPTION Director Swivel Boss Screwgate Bow Director Swivel Boss Kwiklock Bow Director Swivel Boss Locksafe Bow	A632 A633 A637 PRODUCT CODE A642BS A643BS A647BS PRODUCT CODE	Titanium/Lime Titanium/Red Titanium/Green COLOUR Titanium/Lime Titanium/Red Titanium/Green	64 x 116mm 64 x 116mm 64 x 116mm DIMENSION 64 x 130mm 64 x 130mm	90g 95g 96g WEIGHT 98g 104g 105g	(MAJOR AXIS) 26kN 26kN 26kN 26kN MBS (MAJOR AXIS) 26kN 26kN 26kN MBS (MAJOR AXIS)	(GATE OPEN) 9kN 9kN 9kN MBS (GATE OPEN) 9kN 9kN 9kN 9kN	17mm 17mm 16mm 16mm 17mm 16mm 17mm 16mm 47mm 17mm 17mm 47mm 47mm 47mm 47mm 47	3kN 3kN 3kN WLL 3kN 3kN 3kN	EN362, 2004 T EN362, 2004 T EN362, 2004 T CERTIFICATION EN362, 2004 T EN362, 2004 T EN362, 2004 T CERTIFICATION